

anti- SIRT2-Specific antibody

Product Information

Catalog No.: FNab07880

Size: 100μg Form: liquid

Purification: Immunogen affinity purified

Purity: ≥95% as determined by SDS-PAGE

Host: Rabbit

Clonality: polyclonal

Clone ID: None IsoType: IgG

Storage: PBS with 0.02% sodium azide and 50% glycerol pH 7.3, -20°C for 12

months (Avoid repeated freeze / thaw cycles.)

Immunogen information

Immunogen: sirtuin(silent mating type information regulation 2 homolog) 2(S.

cerevisiae)

Synonyms: None
Observed MW: 43 kDa
Uniprot ID: Q8IXJ6

Application

Reactivity: Human, Mouse, Rat Tested Application: ELISA, IHC, WB, IP

Recommended dilution: WB: 1:500-1:1000; IP: 1:500-1:1000; IHC: 1:20-1:200

Image:

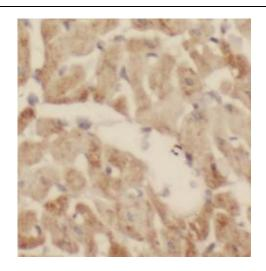
1

Wuhan Fine Biotech Co., Ltd.

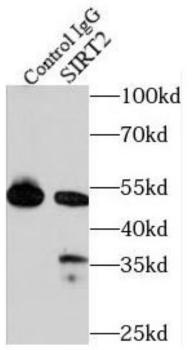
B9 Bld, High-Tech Medical Devices Park, No. 818 Gaoxin Ave. East Lake High-Tech Development Zone. Wuhan, Hubei, China (430206)

Tel :(0086)027-87384275 Fax: (0086)027-87800889 <u>www.fn-test.com</u>



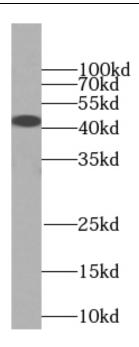


Immunohistochemistry of paraffin-embedded human heart tissue slide using FNab07880(SIRT2 Antibody) at dilution of 1:50



IP result of anti-SIRT2-Specific(IP:FNab07880, 4ug; Detection:FNab07880 1:800) with mouse brain tissue lysate 4000 ug





rat brain tissue were subjected to SDS PAGE followed by western blot with FNab07880(SIRT2 antibody) at dilution of 1:600

B9 Bld, High-Tech Medical Devices Park, No. 818 Gaoxin Ave. East Lake High-Tech Development Zone. Wuhan, Hubei, China (430206)

Tel:(0086)027-87384275 Fax: (0086)027-87800889 <u>www.fn-test.com</u>