

anti- alpha Tubulin antibody

Product Information

Catalog No.: FNab00335

Size: 100μg Form: liquid

Purification: Protein A+G purification

Purity: ≥95% as determined by SDS-PAGE

Host: Mouse

Clonality: monoclonal

Clone ID: 4A10 IsoType: IgG2b

Storage: PBS with 0.02% sodium azide and 50% glycerol pH 7.3, -20°C for 12

months (Avoid repeated freeze / thaw cycles.)

Background

There are five tubulins in human cells: alpha, beta, gamma, delta, and epsilon. Tubulins are conserved across species. They form heterodimers, which multimerize to form a microtubule filament. An alpha and beta tubulin heterodimer is the basic structural unit of microtubules. The heterodimer does not come apart, once formed. The alpha and beta tubulins, which are each about 55 kDa MW, are homologous but not identical. Alpha, beta, and gamma tubulins have all been used as loading controls. Tubulin expression may vary according to resistance to antimicrobial and antimitotic drugs.

Immunogen information

Immunogen: tubulin, alpha 1b

Synonyms: Alpha Tubulin, Alpha tubulin ubiquitous, alpha tubulin, a tubulin,

TUBA1B, tubulin, tubulin, alpha 1b

Observed MW: 50 kDa Uniprot ID: P68363

Application

1

Wuhan Fine Biotech Co., Ltd.

B9 Bld, High-Tech Medical Devices Park, No. 818 Gaoxin Ave. East Lake High-Tech Development Zone. Wuhan, Hubei, China (430206)

Tel :(0086)027-87384275 Fax: (0086)027-87800889 <u>www.fn-test.com</u>

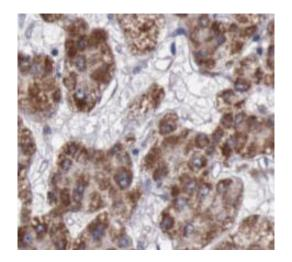


Reactivity: Human, Mouse, Rat

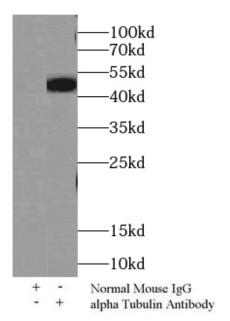
Tested Application: ELISA, IHC, IF, WB, FC, IP

Recommended dilution: WB: 1:2000-1:10000; IP: 1:500-1:5000; IF: 1:50-1:500; IHC: 1:50-1:500

Image:



Immunohistochemistry of paraffin-embedded human liver cancer tissue slide using FNab00335(alpha Tubulin Antibody) at dilution of 1:100




IP Result of anti-alpha Tubulin (IP: FNab00335, 4ug; Detection: FNab00335 1:1000) with HeLa cells lysate 2500ug.

Wuhan Fine Biotech Co., Ltd.

B9 Bld, High-Tech Medical Devices Park, No. 818 Gaoxin Ave. East Lake High-Tech Development Zone. Wuhan, Hubei, China (430206)

Tel :(0086)027-87384275 Fax: (0086)027-87800889 <u>www.fn-test.com</u>





HeLa cells were subjected to SDS PAGE followed by western blot with FNab00335(alpha Tubulin Antibody) at dilution of 1:10000

B9 Bld, High-Tech Medical Devices Park, No. 818 Gaoxin Ave. East Lake High-Tech Development Zone. Wuhan, Hubei, China (430206)

Tel:(0086)027-87384275 Fax: (0086)027-87800889 <u>www.fn-test.com</u>