

## Protein gel fast staining solution

### **Description:**

This product is a ready-to-use Coomassie brilliant blue protein staining solution for polyacrylamide gel without fixing and decoloring. Staining will finish in no more than an hour. Within 5-10 minutes, protein bands are visible, and background is almost colorless. This staining solution has comparable sensitivity as traditional Coomassie Blue staining, and the detection limit can reach 10 ng if stain overnight. It does not contain toxic or irritating ingredients such as methanol or acetic acid and fully compatible with mass spectrometry detection.

#### **Advantages:**


Fast protein bands show in 10 minutes

Convenient no need fixation or decolorization

High sensitivity up to 10 ng

Clear background no overstaining

Money save only 25 ml staining solution need per gel





#### **Instructions:**

- After electrophoresis complete, add 100 ml deionized water per gel in cassette, microwave it for 30s and gentley rinse 5 minutes on a horizontal shaker to remove residual SDS. Repeat the step two more times. (This step is critical, which will greatly affect the sensitivity of staining.)
- 2. Add 25 ml of staining solution to each gel, microwave it for 15 s. Incubate for 15 minutes to 1 hour on a horizontal shaker.
- The protein bands will gradually appear within 10 minutes and reach 90% staining effect in an hour.
- The decolorization is generally not necessary, but will further reduce the background. Add
  100 ml of tap water and gentley rinse for 30 minutes or longer.

#### Tips:

- Large size 1 ml tip cassette is recommended for rinse, normal size 1 ml tip cassette for staining.
- 2. You can rinse or stain two gels in one cassette , just double the deionized water and staining solution.
- 3. Keep staining solution at 25°C in dark bottle can store for 1 year.
- 4. Staining solution is generally not recommended to be recycled, it can be reused at most once if you insist , keep the recovered solution in dark bottle.



# **Example:**



Figure 1. 12%SDS-PAGE, 8cm\*8cm\*1.5mm, stained 5 min

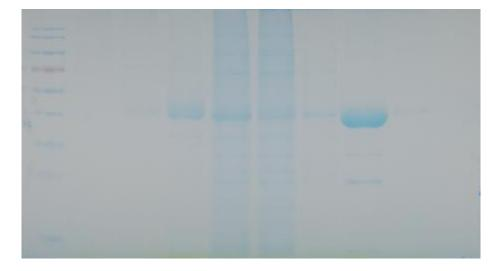


Figure 2. 12%SDS-PAGE, 8cm\*8cm\*1.5mm, stained 10 min





Figure 3. 12%SDS-PAGE, 8cm\*8cm\*1.5mm, stained 15 min

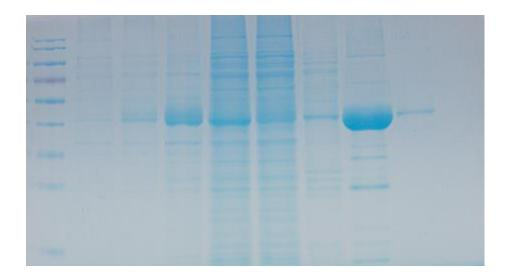


Figure 4. 12%SDS-PAGE, 8cm\*8cm\*1.5mm, stained 30 min